Opioid De implementation Workshop: Setting the Stage

Dr. Fareen Karachiwalla, MD MPH CCFP FRCPC

Associate Medical Officer of Health

January 16th 2018 Collins Bay



Outline

- What is the data telling us?
 - Federally?
 - Provincially?
 - Locally?
- How did this all come about?
- What is being done about it at a population level?
- Let's bring it back to opioid de implementation as a key strategy





"It's quite necessary in a prohibition environment for drug traffickers to move towards more toxic, smaller chemicals because they're much easier to traffic,"

- Addictions Medicine Specialist, Dr. Viranii





'One bad pill': Parents of Ottawa teen killed by opioid overdose speak out

NAOMI LIBRACH

FIRST POSTED: FRIDAY, FEBRUARY 24, 2017 08:29 PM EST I UPDATED: FRIDAY, FEBRUARY 24, 2017 08:44 PM EST

Teslin Russell's heartbroken parents have been left with two hard-to-reconcile

"There has never been a more dangerous time to use drugs"

- Dr. Kieran Moore, MOH

Teslin Russell died in December. Her parents are now speaking out about opioid overdoses.

not having th knowledge th even try and to grasp that



Chloe Kotval, 14, a Grade 9 student at All Saints High School died on

two fatal drug overdoses by teenagers in the west end.

District criminal investigation units probe all sudden deaths in the city, except homicides. West district, which investigates these deaths in Kanata, is currently reviewing two caused by overdoses - that of 14-year-old Chloe shockwaves throughout her school community and prompted a city-wide discussion on teen opioid use, and that of an 18-year-old woman.

Staff Sgt. Sean Barrett said west district works closely with the coroner to determine cause of death and, if there is no criminal activity involved, no charges will be laid

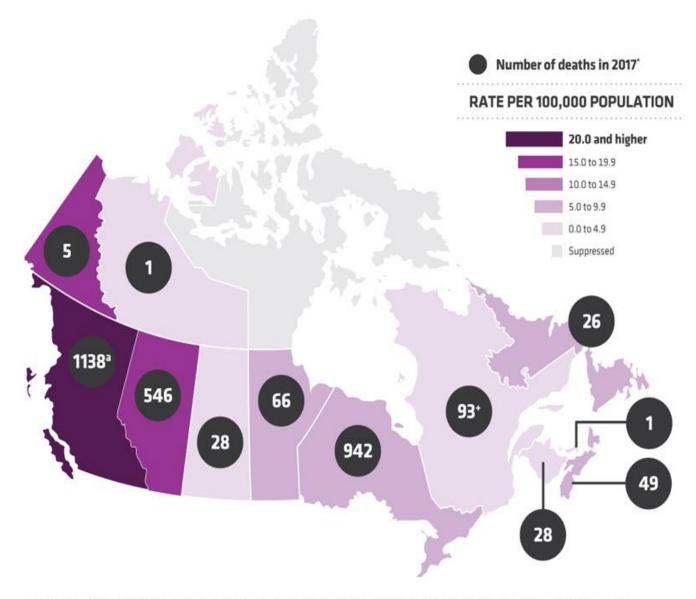




The Ottawa police drug unit, which investigates drug trafficking and distribution. is also trying to determine where the drugs that Kotval used came from

A way to conceptualize opioid related harms





Includes data from July to September only. For 2017 data, Quebec reports deaths related to all illicit drugs including, but not limited to, opioids. This number is expected to rise.



^{*}British Columbia reports deaths related to all illicit drugs including, but not limited to, opioids.

^{*}The estimated annual rates for 2017 are based on available data from January to September.

Causes of death in Canada

With 4,000 opioid-related deaths estimated for 2017, opioids will likely become one of the top causes of death in Canada.

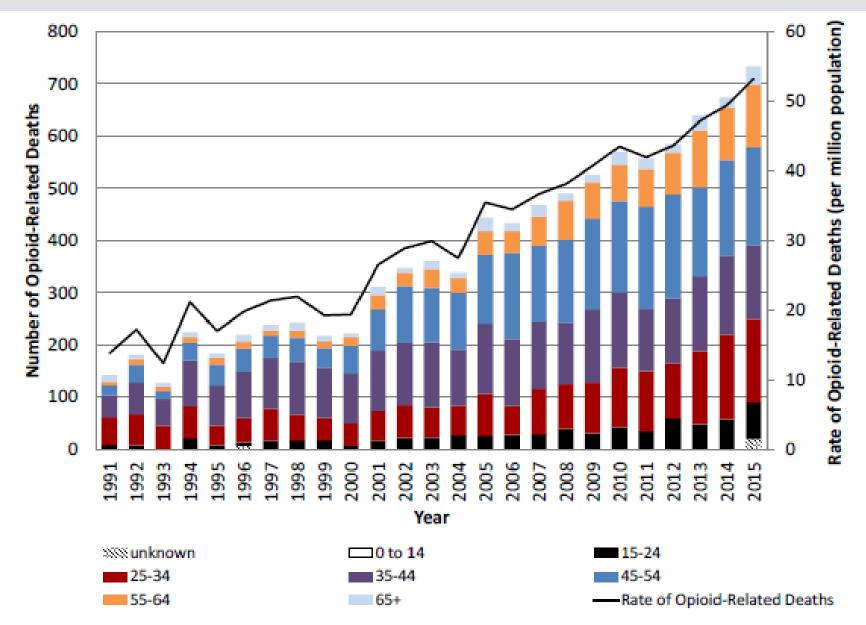
77,054
70,036
12,573
11,833
7,630
7,172
6,587
4,405
4,000
3,500
3,176
3,129
2,543
2,487
2,407

All causes of death except opioid-related deaths from 2015. Opioid deaths are an estimated total for 2017.

Source: Statistics Canada, Public Health Agency of Canada • Get the data • Created with Datawrapper



Figure 1: Trends in Opioid-Related Deaths by Year and Age Groups in Ontario, 1991 to 2015



Situational Update

Opioid related deaths

3-4 deaths per day (105 a month) in Ontario from Jan to Oct 2017 (increase of 52% from last year)

KFL&A: 22 deaths from Jan – Oct 2017

Opioid related hospitalizations

2449 ED visits from July to September 2017 (increase of 29% from last year)

ED visits

KFL&A Public Health: ED visits above provincial averages (July-Sept)



Situational Update

- Some further demographic information:
 - Median age: 42
 - 74% male
 - 50% of cases are 25-44
 - ½ of the cases were unemployed (construction most common industry of those currently or previously employed)
 - 81% using for 5 or more years
 - 46% challenges with mental wellness



Situational Update

- 67% had fentanyl present (not sure yet if fentanyl direct cause of death)
- 55% had cocaine as well (compared to 44% last year)
- 58% deaths occurred in private residences



How did we get here?

Patient Factors

Predisposition – adverse childhood experiences (e.g trauma), genetic

Awareness/education re: opioid risks

Physician Factors

Over prescription

Lack of screening

Lack of informed consent

Tapering quickly?

System Factors

Access to mental health care

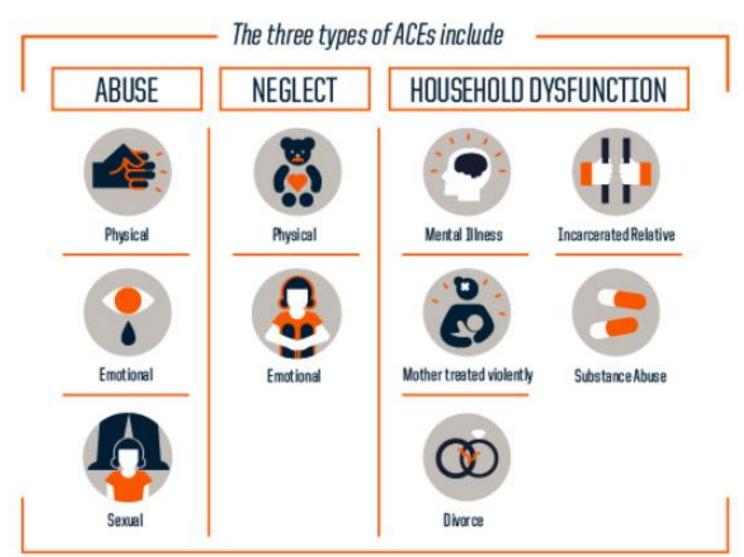
Access to addictions treatment

Access to affordable ancillary pain treatment

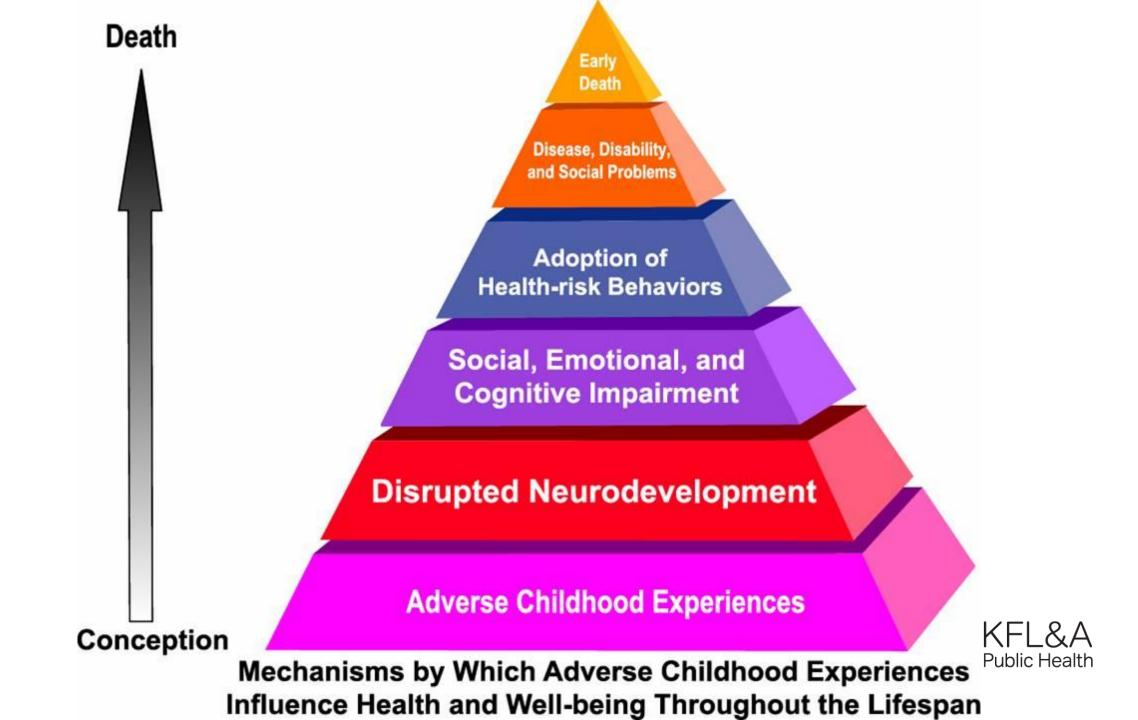
Societal resiliency and attitude towards meds



Keep in mind root causes











- Johann Hari

We were mislead...

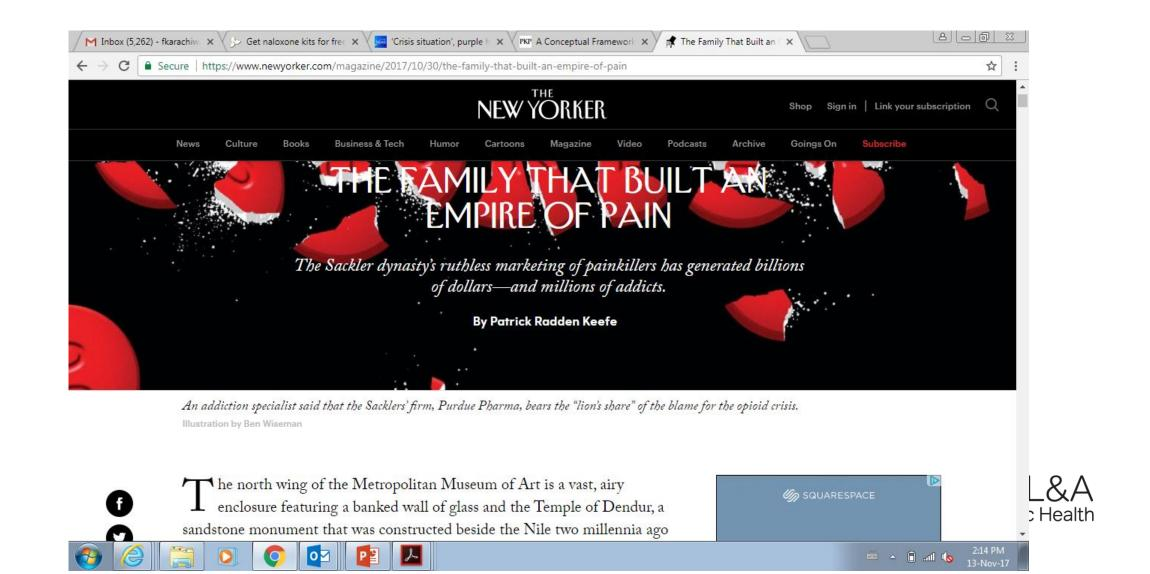
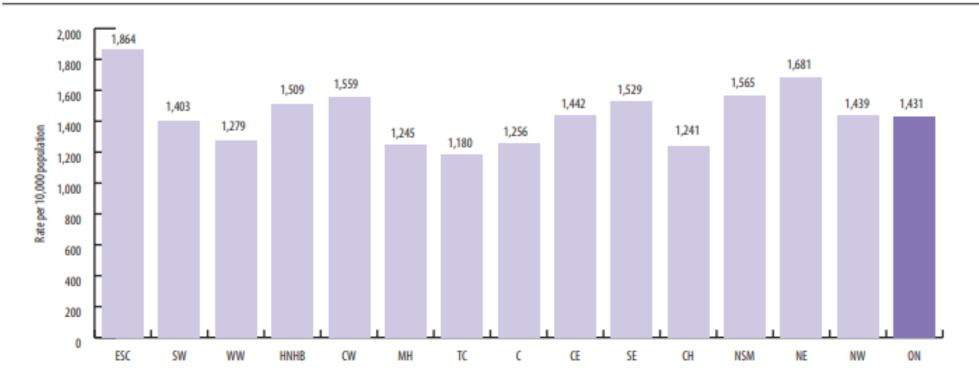


Figure 1.5: Rate of individuals dispensed an opioid per 10,000 population, by LHIN, FY 2014/15



Data source: Narcotics Monitoring System (NMS), MOHLTC, 2014/15.



What we are doing?

Figure 6. The Four-Pillar Approach to Drug Problems

