



Baby Friendly Initiative (BFI): Leveraging the EMR to capture breastfeeding statistics

Kim Lichty
Two Rivers Family Health Team
October 28 & 29, 2015



Conflict of Interest

Presenter: Kim Lichty

No commercial support

No relationships with commercial interest



Objectives

This presentation will discuss Two Rivers Family Health Team's journey to collect breastfeeding data, to measure outcomes before and after implementation of the Baby Friendly Initiative.



Leveraging the EMR





Our Progress

Retrospective data from 3 year Healthy Beginnings Appointment 2009

Paper surveys distributed at breastfeeding classes

2012

Custom form inputted at every well baby visit by MOAs

2014



Where to Start

- NEW PROGRAM: Developed Healthy Beginnings 3-year old well baby check.
- Opportunity to collect some retrospective data (baseline information)
- Affords us to have pre-BFI data to compare
- Used 2006 Data Collection definitions document



Healthy Beginnings: 3 Year Old Well Baby Visit

1. Did you breastfeed, or give breast milk to this child?

2. When did you introduce formula or liquids other than breast milk?

3. Did you continue to breastfeed and if so for how long?

4. When did you introduce solid foods to your baby? (cereal, meat, fruit or vegetables)

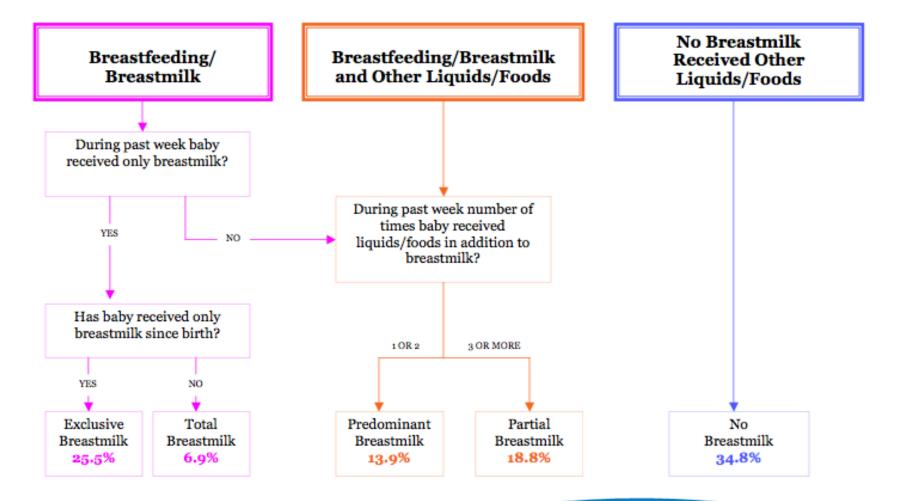


Paper Survey at Breastfeeding Classes

Newborn Support P	rogram Survey
Mom	
Baby	
Age of infant	
Monitoring infant feeding is a health indicator, and will help us determine if our Newborn Support Program is effective Please circle the appropriate answer, and fill in the blanks	
During the past 7 da breastmilk?	ays, has your baby ONLY received
YES	NO
If yes, has the baby received ONLY breastmilk since birth	
YES	NO
During the past 7 days how many times has your baby received liquids/foods in addition to breastmilk?	
Formulatimes	Foodtimes
Have complimentary foods been introduced yet?	
YES	NO
If no, then when will you start solid foods?	



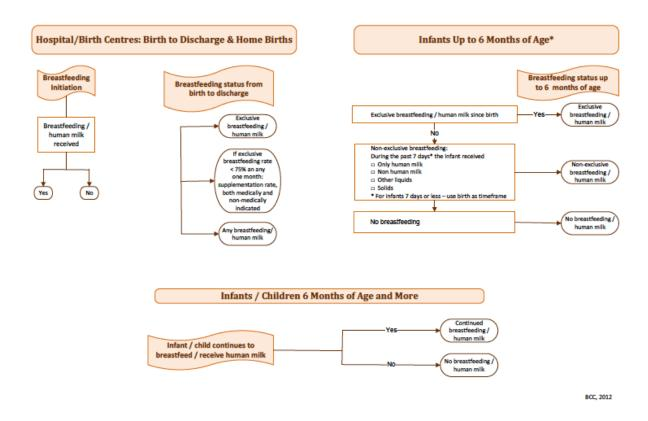
Algorithm for Breastfeeding Data Collection from Birth </= 6 months of age





Data Collection Document 2012

Algorithms for Breastfeeding Data Collection



Breastfeeding Committee for Canada - Updated: December 31, 2012

page 3



Breastfeeding Definitions and Data Collection Periods

For Baby-Friendly designation at the community level, community health services are required to record data on entry to their service and a minimum of two additional time frames (e.g. 2 or 4 months) and up to 6 months (5 months to 5 months 29 days) and to show an increase in breastfeeding rates over time.

Recommended time frames for data collection up to 6 months of age for infants are shown below. While precision in time is considered important, it is realized that the community data will not be collected precisely at two months, four months, etc. for every mother and baby. To facilitate standardizing the time frames a mutually exclusive description of each time period is included.

Community Health Services:

- Exclusive and any breastfeeding rates on entry to community service.
- Two additional time frames up to 6 months of age of the infant, such as
 - 2 months 2 months to 2 months 29 days or
 - 4 months 4 months to 4 months 29 days and
 - Up to 6 months 5 months to 5 months 29 days

Additional data collection time periods that may assist Community Health Services in determining breastfeeding duration rates:

- □ Continued breastfeeding at 1 year includes the period of 12 15 months
- 18 months includes the period of 16 to 21 completed months
- 24 months includes the period of 22 to 25 completed months



Prenatal Breastfeeding Assessment Intent

Custom Form: Asks **intent** to breastfeed





48- hour post discharge from hospital

Custom Form: Asks breastfeeding exclusivity on entry into the program



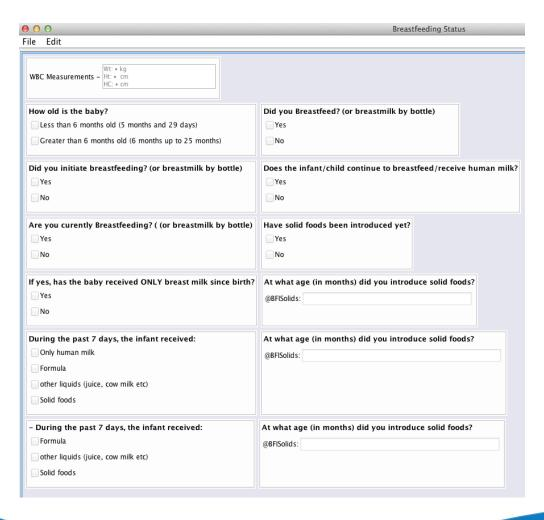


Breastfeeding Status Form

- Quick in-service to educate Medical Office Assistants (MOAs) to drop in custom (searchable) form at all well baby visits
- 2 choices before 6 months, and after 6 months
- Few basic questions
- Breastfeeding data is then collected at 2 months, 4 months, 6 months, 9 months, 12 months, 18 months and 3 year well baby visits



Breastfeeding Status Form



- Quickest way to collect data
- During the weigh-in and measurements done by the MOA, ask a few breastfeeding related questions
- Drop the custom form into the chart. Easily searched



Other Ideas?

Use the Rourke at well baby visits

 Barrier: all the physicians document differently and some use a different template

Telephone data collection

Barrier: time-intensive and who would call and input data



Breastfeeding Exclusivity on Entry into the Program

- 48hr post discharge from hospital visit
- Document by using Breastfeeding status custom form
- How to improve-add medically indicated supplementation vs non medically indicated supplementation.



Questions?

For more information:

Kim Lichty, RN, IBCLC
Newborn Support Program
Two Rivers Family Health Team
350 Conestoga Blvd. Unit B12 N1R 7L7
Phone: (519) 629-4615 ex 274
klichty@tworiversfht.ca



